

Pd(II)-Catalyzed C–H lodination Using Molecular I_2 as the Sole Oxidant

Xiao-Chen Wang,[†] Yi Hu,[†] Samuel Bonacorsi,[‡] Yang Hong,[‡] Richard Burrell,[§] and Jin-Quan Yu^{*,†}

[†]Department of Chemistry, The Scripps Research Institute, 10550 N. Torrey Pines Road, La Jolla, California 92037, United States [‡]Radiochemical Synthesis Group, Bristol-Myers Squibb, PO Box 4000, Princeton, New Jersey 08543, United States [§]Radiochemical Synthesis Group, Bristol-Myers Squibb, 5 Research Parkway, Wallingford, Connecticut 06492, United States

Supporting Information

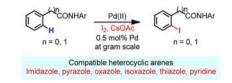
ABSTRACT: Pd-catalyzed *ortho*-C–H iodination directed by a weakly coordinating amide auxiliary using I_2 as the sole oxidant was developed. This reaction is compatible with a wide range of heterocycles including pyridines, imidazoles, oxazoles, thiazoles, isoxazoles, and pyrazoles.

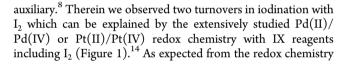
ryl halides (Ar-X, X = Cl, Br, and I) are extensively used in A Grignard¹ and cross-coupling² reactions. Directed lithiation followed by reaction with a halogen-containing electrophile has been a major method for the regioselective preparation of aryl halides.³ In the past decade, Pd(II)-catalyzed C-H halogenation utilizing electrophilic halogenating reagents has been extensively studied, $^{4-10}$ and these collective efforts have significantly improved the synthetic utility of this potentially powerful transformation. Notably, the diastereoselective iodination of both prochiral sp³ and sp² C-H bonds was demonstrated.⁸ Protocols to iodinate broadly useful substrates such as carboxylic acids and protected amines have also been developed.¹⁰ Unfortunately, the use of the Suárez reagent IOAc¹¹ generated by reacting I_2 with AgOAc or PhI(OAc)₂ is not practical. Furthermore, noncatalyzed electrophilic iodination of electronrich arenes can occur with this highly reactive iodinating reagent, leading to a scrambling of regioselectivity.¹² Recently, Kakiuchi^{9d} has demonstrated the C-H chlorination of 2-phenylpyridine using a chloronium species generated in situ via electro-oxidation of HCl. Alternatively, the use of a combination of metal chlorides, ^{9b,e} NCS^{10d} or NIS, ^{9f} and strong co-oxidants to achieve halogenation is also an improvement in terms of catalysis. A rare example of Rh(III)-catalyzed iodination of benzamides using NIS reported by Glorius is also an important advance.¹³ We envision that development of a simple catalytic system, using cheaper and milder molecular I₂ as the sole oxidant, will greatly improve the practicality of Pd-catalyzed C-H iodination reactions.

Herein we report an efficient and operationally simple Pdcatalyzed C–H iodination reaction that uses I_2 as the sole oxidant (Scheme 1). For the first time, directed C–H iodination was successfully applied to a wide range of heterocycles, which typically inhibit directed C–H activation. The success of this development hinges upon the combination of an amide auxiliary for promoting C–H activation and CsOAc as iodide scavenger to close the catalytic cycle.

We commenced our study by revisiting our earlier diastereoselective C-H iodination chemistry using a chiral

Scheme 1. A Practical C-H Iodination Reaction





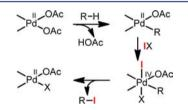


Figure 1. Redox chemistry of C–H iodination with IX.

shown in Figure 1, unreactive crystalline PdI₂ was formed following two turnovers of iodination when I₂ is used.⁸ We have previously used IOAc to regenerate Pd(OAc)₂ and close the catalytic cycle.^{8,10}

A single example of Pd-catalyzed iodination of azobenzene using I_2 as the halogen source and $CuCl_2$ as a co-oxidant indicated the possibility of using molecular I_2 as the halogenation reagent for C–H iodination.^{5b} We envision that an efficient anionic ligand exchange of PdI(OAc) or PdI₂ with other added metal salts MXn could provide a practical solution to regenerate PdXn as reactive catalysts. To ensure that the C–H activation step can proceed under various conditions and with additives that may be beneficial for the anionic ligand exchange, we attached one of the most efficient auxiliaries to phenylacetic acid to give amide **1a** (Table 1) as the substrate,¹⁵ and began to test conditions for catalytic C–H iodination with I_2 .

Considering the poor solubility of PdI_2 in organic solvents, we anticipated that the use of a coordinative solvent could help solubilize PdI_2 and facilitate subsequent anionic exchange. After a short screening of inorganic salts (see the Supporting

Received:
 June 3, 2013

 Published:
 July 9, 2013

Table 1. Screening of Iodination Conditions^a

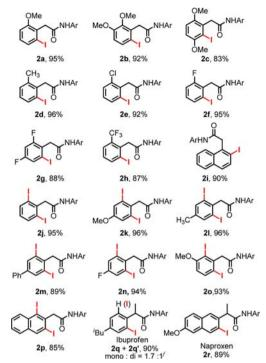
$\begin{array}{c} OMe \\ \hline \\ 0 \\ 1a \\ Ar = (4-CF_3)C_6F_4 \end{array} + I_2 \\ \begin{array}{c} Pd(II) \\ Base \\ solvent \\ 4 \\ A \\ MS, 65 \\ ^\circC, 20 \\ h \end{array} + \begin{array}{c} OMe \\ \hline \\ 0 \\ 2a \\ \end{array}$				
entry	$Pd(II)^{b}$	base ^c	solvent ^d	yield $(\%)^e$
1	$Pd(OAc)_2$	none	DMF	15
2	$Pd(OAc)_2$	CsOAc	DMF	62
3	$Pd(OAc)_2$	CsOAc	t-AmylOH	<5
4	$Pd(OAc)_2$	CsOAc	DMF/t-AmylOH	80
5	$Pd(OAc)_2$	CsOAc/NaHCO ₃ ^f	DMF/t-AmylOH	99
6	$Pd(OAc)_2$	NaHCO ₃ ^f	DMF/t-AmylOH	35
7^g	$Pd(OAc)_2$	CsOAc/NaHCO ₃ ^f	DMF/t-AmylOH	98 (95% h)
8	none	CsOAc/NaHCO ₃ ^f	DMF/t-AmylOH	0
9	PdCl ₂	CsOAc/NaHCO ₃ ^f	DMF/t-AmylOH	83
10	PdI ₂	CsOAc/NaHCO ₃ ^f	DMF/t-AmylOH	75
11	PdI ₂	none	DMF/t-AmylOH	<5
a				

^{*a*}The reactions were run on 0.10 mmol scale in a 25 mL-sealed tube under air. ^{*b*}5 mol % of the Pd(II) catalyst was used unless otherwise stated. ^{*c*}1.2 eq of CsOAc was used. ^{*d*}Solvent volume = 2.0 mL; DMF/ *t*-AmylOH = 1:1. ^{*e*}% yield was determined by the ¹H NMR spectroscopy using CH₂Br₂ as the internal standard. ^{*f*}1.0 eq of NaHCO₃ was added. ^{*g*}The reaction was run on 0.30 mmol scale with 2 mol % Pd(OAc)₂ in 5.0 mL of solvent. ^{*h*}Yield of the isolated product.

Information), we found that addition of cesium acetate (CsOAc) effectively improved catalytic turnovers (Table 1, entries 1, 2). Treatment of 1a with 2.5 equiv of I2 at 65 °C in the presence of 5 mol % of $Pd(OAc)_2$ and 1.2 equiv of CsOAc in DMF produced the *ortho*-iodinated product **2a** in 62% yield after 20 h (entry 2). Four Å molecular sieves were added to prevent the hydrolysis of the amide. While *t*-amyl alcohol alone is a poor solvent for this reaction (entry 3), a mixture of DMF and *t*-amyl alcohol in a 1:1 ratio was found to improve the yield to 80% (entry 4). The use of NaHCO₃ as a coadditive improved yield to 99% (entry 5). The enhanced reactivity can be attributed to the N-H deprotonation of the amide to form the imidate structure by using NaHCO₃ as a coadditive as established previously.^{15g} We were pleased to find that these conditions allowed us to reduce the Pd loading to 2 mol % while maintaining the yield as high as 98% (entry 7). Both PdCl₂ and PdI₂ are effective catalysts in the presence of CsOAc, albeit less effective than $Pd(OAc)_2$ (entries 9, 10). The loss of reactivity of PdI₂ in the absence of CsOAc suggests that the formation of $Pd(OAc)_2$ or PdI(OAc) via anionic ligand exchange is essential for catalysis (entry 11). Notably, treatment of 1a with NIS under these conditions led to full recovery of the starting material

With our newly developed iodination method in hand, the substrate scope of this reaction was investigated. As shown in Table 2, both electron-donating methyl and methoxy groups (2a-d) and electron-withdrawing chloro, fluoro, and trifluoromethyl groups (2e-h) were well tolerated as demonstrated by the excellent yields of the iodinated products. Naphthalene was iodinated at the β -position selectively (2i). Typically only 2 mol % $Pd(OAc)_2$ was used except for substrates bearing strong electron-withdrawing groups which required 5 mol % Pd for obtaining high yields (2g and 2h). When the ortho-positions of substrates were unsubstituted, di-iodinated products were formed exclusively (product 2j-n). With substrates bearing meta-substituents, the hindered ortho-position can still be iodinated to give the di-iodinated products (20, 2p) in very high yields. To secure high conversions of these di-iodinations, 5 mol % of Pd(OAc)₂ was used. Interestingly, the α -methyl group

Table 2. Ortho-iodination of Phenylacetic Amides^{*a,b,c,d,e*}



^{*a*}Ar = $(4\text{-}CF_3)C_6F_4$. ^{*b*}Reaction conditions for monoiodination: 0.30 mmol of phenylacetic amide, 2 mol % Pd(OAc)₂, 0.75 mmol I₂, 0.36 mmol CsOAc, 0.30 mmol NaHCO₃, 150 mg of 4 Å molecular sieves, and 5.0 mL of *t*-AmylOH/DMF (1:1) in a sealed tube, 65 °C, 20 h. ^cFor products **2g**, **2h**, and **2r**, 5 mol % Pd(OAc)₂ was used. ^{*d*}Reaction conditions for di-iodination: 0.10 mmol of phenylacetic amide, 5 mol % Pd(OAc)₂, 0.50 mmol I₂, 0.24 mmol CsOAc, 0.20 mmol NaHCO₃, 50 mg 4 Å molecular sieves, and 2.0 mL of *t*-AmylOH/DMF (1:1) in a sealed tube, 65 °C, 20 h. ^cYields of the isolated product. ^{*f*}Ratio was determined by the ¹H NMR spectroscopy.

in the arene substrates derived from ibuprofen and naproxen hampered the di-iodination (2q, 2r), presumably due to the steric buttress. The iodination of the latter substrate afforded the monoiodinated product exclusively in 89% yield. This result suggests that monoselective iodination of α -substituted phenylacetic amides is possible.

To further demonstrate the advantage of this method, we carried out gram-scale reactions using *o*-MeO, CH₃, and CF₃-substituted phenylacetic amide substrates in the presence of only 0.5 mol % of Pd(OAc)₂ (Scheme 2). The *o*-Me-substituted amide was iodinated to give the desired product in 75% yield (150 turnovers) while the iodination of *o*-CF₃-substituted substrate afforded a lower yield.

Next, we subjected benzamide 3a to the optimized iodination conditions (Table 3). Unfortunately, severe decomposition occurred to give an unidentified mixture. In the absence of NaHCO₃, reaction proceeded to give small amount of the iodination product 4a (15%) and the dimer 4a' as the main

Scheme 2. Gram-Scale Iodination with 0.5 mol % Pd(OAc)₂

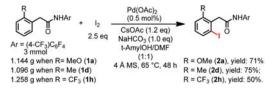
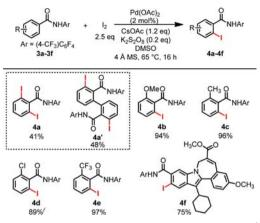


Table 3. Ortho-iodination of Benzamides^{*a,b,c,d,e*}



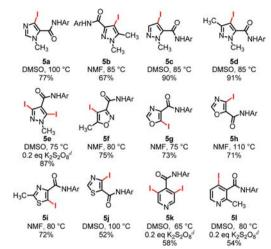
^{*a*}Reaction conditions: 0.30 mmol of benzamide, 2 mol % Pd(OAc)₂, 0.75 mmol I₂, 0.36 mmol CsOAc, 0.06 mmol K₂S₂O₈, 150 mg of 4 Å molecular sieves, and 4.0 mL DMSO in a sealed tube, 65 °C, 16 h. ^{*b*}For 4a, 5 mol % Pd(OAc)₂ was used, the loadings of I₂ and CsOAc were doubled, and the reaction time was shortened to 5 h. ^{*c*}For 4e, 5 mol % Pd(OAc)₂ was used. ^{*d*}For 4f, 10 mol % Pd(OAc)₂ was used and the reaction solvent was changed to DMF. ^{*c*}Yields of the isolated product. ^{*f*}Trace dimer was formed.

product (58%). The dimer is likely formed via the C–H arylation of the monoiodinated product with 4a which could be catalyzed by the traces of Pd(0) species present in the reaction. Switching the solvent to DMSO and use of K₂S₂O₈ (0.2 equiv) as an additive to remove Pd(0) from the system increased the yield of 4a (41%), with only a slight decrease of the formation of 4a'(48% yield). Nonetheless, monoiodination of ortho-substituted benzamide substrates under these conditions proceeded to give the desired products in excellent yields without forming the dimers (4b-e). To probe the potential of developing a late-stage iodination method we subjected the complex drug candidate $3f^{16}$ to our iodination procedure and obtained the desired iodinated product 4f in 75% yield. Aryl iodide 4f can potentially react with a wide range of coupling partners using metal catalysts to provide a series of analogues for drug discovery. In particular, iodoarenes are superior substrates over bromo or chloro analogues for the preparation of tritium labeled compounds in high yield and radiospecific activity which are of great importance to late-stage tritio-dehalogenation of drug molecules to facilitate in vivo study of metabolic processes.¹⁷

Considering the lack of success of directed C–H activation reactions of heterocycles^{18,19} and the prevalence of heteroarenes in drug molecules,²⁰ we were eager to test whether this iodination protocol is compatible with heterocyclic substrates. Remarkably, directed *ortho*-iodination readily occurred with a wide range of heterocycles under the standard conditions (Table 4). Minor adjustment of the reaction solvent and the temperature were needed for obtaining the optimum yields with each substrate. In general, either *N*-methylformamide (NMF) or DMSO is the most effective solvent. Unlike the iodination of benzamides (Table 3), dimerization did not occur with most of the heterocyclic substrates. However, additive K₂S₂O₈ (0.2 equiv) was needed to minimize dimerization with pyrazole **5e** and pyridines **5k** and **5l**.

Notably, various regioisomers of iodinated pyrazoles (5b-e), oxazoles (5g, 5h) and thiazoles (5i, 5j) can be prepared using these heterocycles containing the amide directing group at different positions. Although electrophilic iodination of electron-

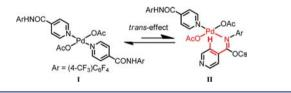
Table 4. Ortho-iodination of Heterocyclic Compounds a,b,c



^{*a*}Ar = $(4\text{-}CF_3)C_6F_4$. ^{*b*}Reaction conditions: 0.10 mmol substrate, 10 mol % Pd(OAc)₂, 0.40 mmol I₂, 0.24 mmol CsOAc, 0.10 mmol NaHCO₃, 50 mg of 4 Å molecular sieves, and 2.0 mL of solvent in a sealed tube, 16–48 h. ^{*c*}Yields of the isolated product. ^{*d*}0.2 eq K₂S₂O₈ was used in place of NaHCO₃.

rich pyrazoles can occur at C-4 positions,²¹ the presence of other electron-rich arenes within a complex molecule could scramble the site selectivity under such conditions. We were pleased to find that pyridine-containing isonicotinic amide and methylnicotinic amide were also suitable substrates for this iodination reaction (**5k**, **5l**). Although a single example of $Pd(0)/PR_3$ -catalyzed arylation of these pyridine substrates has been reported,^{19a} this iodination reactions for a broad range of Pd(II)-catalyzed C–H activation reactions for a broad range of these strongly coordinative heterocycles, especially the thiazole and pyridine substrates, can be attributed to the following two factors. First, a strong trans-effect and sterics between the pyridyl groups in complex I (Scheme 3) can promote formation of a

Scheme 3. Assembly of the Reactive Precursor



small amount complex II,²² in which the moderately coordinating amide is bound to the Pd center. Second, this amide directing group is highly effective in promoting C–H activation: the coordinated amide contains a strongly electron-withdrawing aryl group [Ar = $(4-CF_3)C_6F_4$], rendering the Pd(II) center sufficiently electrophilic for C–H bond cleavage and the imidate structure enables the assembly of an approximately coplanar pretransition state with minimum entropic cost.

In summary, we have developed the first Pd-catalyzed C–H iodination reaction using molecular iodine as the sole oxidant. The Pd catalyst loading can be reduced to 0.5 mol % in gram scale reaction. This reaction also demonstrates broad substrate scope with respect to a wide range of heterocycles that were previously incompatible with directed C–H activation. Our collaborators in Bristol-Myers Squibb Co. are currently applying this reaction for

late-stage tritio-deiodination of drug molecules to facilitate *in vivo* study of metabolic processes.

ASSOCIATED CONTENT

S Supporting Information

Experimental procedures and spectral data for all new compounds. This material is available free of charge via the Internet at http://pubs.acs.org.

AUTHOR INFORMATION

Corresponding Author

yu200@scripps.edu

Notes

The authors declare no competing financial interest.

ACKNOWLEDGMENTS

We gratefully acknowledge The Scripps Research Institute, the National Institutes of Health (NIGMS 1 R01 GM102265-01) and Bristol-Myers Squibb Co. for financial support. We wish to thank Professor James Hendrickson at Brandeis for an inspirational gift of a bottle of iodine in the spring of 2004, Phil S. Baran at Scripps for providing TOF LC–MS facilities, and John Kadow and Martin Eastgate at BMS for helpful discussions.

REFERENCES

(1) Handbook of Grignard Reagents ; Silverman, G. S., Rakita, P. E., Ed.; Dekker: New York, 1996.

(2) For reviews, see: (a) Bolm, C.; Hildebrand, J. P.; Muñiz, K.; Hermanns, N. Angew. Chem., Int. Ed. 2001, 40, 3284. (b) Muci, A. R.; Buchwald, S. L. Top. Curr. Chem. 2002, 219, 131. (c) Littke, A. F.; Fu, G. C. Angew. Chem., Int. Ed. 2002, 41, 4176. (d) Hartwig, J. F. Synlett 2006, 1283.

(3) (a) Beak, P.; Snieckus, V. Acc. Chem. Res. 1982, 15, 306.
(b) Snieckus, V. Chem. Rev. 1990, 90, 879. (c) Schlosser, M. In Organometallics in Synthesis, 2nd ed.; Schlosser, M., Ed.; Wiley: New York, 2002; Chapter I.

(4) For stoichiometric halogenation of palladacycles, see: (a) Onishi,
M.; Hiraki, K.; Iwamoto, A. J. Organomet. Chem. 1984, 262, C11.
(b) Carr, K.; Sutherland, J. K. J. Chem. Soc., Chem. Commun. 1984, 1227.
(c) Baldwin, J. E.; Jones, R. H.; Najera, C.; Yus, M. Tetrahedron 1985, 41, 699.

(5) For a pioneering catalytic ortho-halogenation of azobenzene, see: (a) Fahey, D. R. J. Organomet. Chem. **1971**, 27, 283. (b) Andrienko, O. S.; Goncharov, V. S.; Raida, V. S. Russ. J. Org. Chem. **1996**, 32, 89.

(6) For the use of NIS as the halogen source in a single example of ortho iodination of *o*-toluic acid, see: Kodama, H.; Katsuhira, T.; Nishida, T.; Hino, T.; Tsubata, K. Patent WO 2001083421 A1, 2001; *Chem. Abstr.* 2001, *135*, 344284. Unfortunately, these conditions are not effective for other aromatic substrates including simple benzoic acid.

(7) For the observation of halogenation of 2-phenylpyridine with NBS and NCS, see: Dick, A. L.; Hull, K. L.; Sanford, M. S. J. Am. Chem. Soc. **2004**, *126*, 2300.

(8) For Pd-catalyzed asymmetric halogenation of prochiral sp² and sp³ C–H bonds, see: (a) Giri, R.; Chen, X.; Yu, J.-Q. *Angew. Chem., Int. Ed.* **2005**, *44*, 2112. (b) Giri, R.; Chen, X.; Hao, X.-S.; Li, J.-J.; Liang, J.; Fan, Z.-P.; Yu, J.-Q. *Tetrahedron: Asymmetry* **2005**, *16*, 3502.

(9) For Pd-catalyzed halogenation directed by acetanilides and pyridines, see: (a) Kalyani, D.; Dick, A. R.; Anani, W. Q.; Sanford, M. S. Org. Lett. **2006**, *8*, 2523. (b) Wan, X. B.; Ma, Z. X.; Li, B. J.; Zhang, K. Y.; Cao, S. K.; Zhang, S. W.; Shi, Z. J. J. Am. Chem. Soc. **2006**, *128*, 7416. (c) Zhao, X.; Dimitrijević, E.; Dong, V. M. J. Am. Chem. Soc. **2009**, *131*, 3466. (d) Kakiuchi, F.; Kochi, T.; Mutsutani, H.; Kobayashi, N.; Urano, S.; Sato, M.; Nishiyama, S.; Tanabe, T. J. Am. Chem. Soc. **2009**, *131*, 11310. (e) Song, B.; Zheng, X.; Mo, J.; Xu, B. Adv. Synth. Catal. **2010**, 352, 329. (f) Dudnik, A. S.; Chernyak, N.; Huang, C.; Gevorgyan, V.

Angew. Chem., Int. Ed. 2010, 49, 8729. (g) Bedford, R. B.; Haddow, M. F.; Mitchell, C. J.; Webster, R. L. Angew. Chem., Int. Ed. 2011, 50, 5524. (10) For Pd-catalyzed halogenation of carboxylic acid and amine derivatives, see: (a) Mei, T.-S.; Giri, R.; Maugel, N.; Yu, J.-Q. Angew. Chem., Int. Ed. 2008, 47, 5215. (b) Li, J.-J.; Mei, T.-S.; Yu, J.-Q. Angew. Chem., Int. Ed. 2008, 47, 6452. (c) Mei, T.-S.; Wang, D.-H.; Yu, J.-Q. Org. Lett. 2010, 12, 3140. (d) Sun, X.; Shan, G.; Sun, Y.; Rao, Y. Angew. Chem., Int. Ed. 2013, 52, 4440.

(11) Concepción, J. I.; Francisco, C. G.; Hernández, R.; Salazar, J. A.; Suárez, E. *Tetrahedron Lett.* **1984**, *25*, 1953.

(12) With the conditions previously reported in refs 10a and 10c, iodination of 2-MeO-substituted benzoic and 2-MeO-substituted phenylacetic acids with IOAc produced the electrophilic iodination products as the sole reaction products (5-I-2-MeO-substituted benzoic acid in 43% yield and 5-I-2-MeO-substituted phenylacetic acid in 83% yield respectively).

(13) Schröder, N.; Wencel-Delord, J.; Glorius, F. J. Am. Chem. Soc. 2012, 134, 8298.

(14) (a) Byers, P. K.; Canty, A. J.; Skelton, B. W.; White, A. H. J. Chem. Soc. Chem. Commun. 1986, 1722. (b) Catellani, M.; Chiusoli, G. P. J. Organomet. Chem. 1988, 346, C27. (c) Canty, A. J.; Denney, M. C.; Skelton, B. W.; White, A. H. Organometallics 2004, 23, 1122. (d) Yahav, A.; Goldberg, I.; Vigalok, A. Organometallics 2005, 24, 5654. (e) Yahav-Levi, A.; Goldberg, I.; Vigalok, A.; Vedernikov, A. N. J. Am. Chem. Soc. 2008, 130, 724.

(15) (a) Wasa, M.; Engle, K. M.; Yu, J.-Q. J. Am. Chem. Soc. 2009, 131, 9886. (b) Wasa, M.; Yu, J.-Q. Tetrahedron 2010, 66, 4811. (c) Wasa, M.; Engle, K. M.; Yu, J.-Q. J. Am. Chem. Soc. 2010, 132, 3680. (d) Yoo, E. J.; Wasa, M.; Yu, J.-Q. J. Am. Chem. Soc. 2010, 132, 17378. (e) Wasa, M.; Engle, K. M.; Lin, D. W.; Yoo, E. J.; Yu, J.-Q. J. Am. Chem. Soc. 2011, 133, 19598. (f) Chan, K. S. L; Wasa, M.; Wang, X.; Yu, J.-Q. Angew. Chem., Int. Ed. 2011, 50, 9081. (g) Zhang, X.-G.; Dai, H.-X.; Wasa, M.; Yu, J.-Q. J. Am. Chem. Soc. 2012, 134, 11948.

(16) Practical synthesis of 6-carboalkoxy-13-cycloalkyl-5*H*-indolo[2,1a] [2] benzazepine-10-carboxylic acid derivatives. Hewawasam, P.; Tu, Y.; Hudyma, T.; Gentles, R.; Meanwell, N.; Kadow, J.; 240th ACS National Meeting & Exposition, August 22–26, 2010, Boston, MA. Abstract ORGN-971.

(17) (a) Voges, R.; Heys, J. R.; Moenius, T. Preparation of Compounds Labeled with Tritium and Carbon-14; John Wiley & Sons, Inc.: New York, 2009; pp 133–143. (b) Evans, E. A. Catalytic Halogen-Tritium Replacement in Tritium and its Compounds, 2nd ed.; John Wiley & Sons, Inc.: New York, 1974; pp 326–330. (c) Wilkinson, D. J., Hickey, M. J., Kingston, L. P. Mather, A. N. Tritio-dehalogenation: New variants of an old theme, in Synthesis and Applications of Isotopically Labeled Compounds; Dean, D. C., Filer, C. N., McCarthy, K. E., Eds.; John Wiley & Sons, Ltd: Chichester, UK, 2004; Vol. 8, pp 47–50.

(18) For reviews, see: (a) Seregin, I. V.; Gevorgyan, V. Chem. Soc. Rev. 2007, 36, 1173. (b) Colby, D. A.; Bergman, R. G.; Ellman, J. A. Chem. Rev. 2010, 110, 624. (c) Zhu, C.; Wang, R.; Falck, J. R. Chem. Asian J. 2012, 7, 1502.

(19) For rare examples of directed C-H functionalizations of heterocycles, see: (a) Wasa, M.; Worrell, B. T.; Yu, J.-Q. Angew. Chem., Int. Ed. 2010, 49, 1275. (b) Hyster, T. K.; Rovis, T. J. Am. Chem. Soc. 2010, 132, 10565. (c) Takeda, D.; Yamashita, M.; Hirano, K.; Satoh, T.; Miura, M. Chem. Lett. 2011, 40, 1015. (d) Tran, L, D.; Popov, I.; Daugulis, O. J. Am. Chem. Soc. 2012, 134, 18237.

(20) Ritchie, T. J.; Macdonald, S. J. F.; Peace, S.; Pickett, S. D.; Luscombe, C. N. *Med. Chem. Commun.* **2012**, *3*, 1062.

(21) (a) Felding, J.; Kristensen, J.; Bjerregaard, T.; Sander, L.; Vedsø, P.; Begtrup, M. J. Org. Chem. **1999**, 64, 4196. (b) Rodríguez-Franco, M. I.; Dorronsoro, I.; Hernández-Higueras, A. I.; Antequera, G. *Tetrahedron Lett.* **2001**, 42, 863. (c) Kim, M. M.; Ruck, R. T.; Zhao, D.; Huffman, M. A. *Tetrahedron Lett.* **2008**, 49, 4026.

(22) (a) Ye, M.; Gao, G.-L.; Yu, J.-Q. J. Am. Chem. Soc. 2011, 133, 6964.
(b) Ye, M.; Gao, G.-L.; Edmunds, A. J. F.; Worthington, P. A.; Morris, J. A.; Yu, J.-Q. J. Am. Chem. Soc. 2011, 133, 19090.